

June 2024 Quarterly Report | 31 July 2024

Variscan Mines Limited (ASX:VAR)

New licences awarded

Preparatory work occurs ahead of next round of drilling

Post quarter, current underground infill and extensional drilling delivers strong assay results

Interim funding secured

Key Highlights

Novales-Udias Project land area materially increased on award of new licences

- The Novales-Udias Project's land package expands by 70% after five new licences are awarded
- These new licences, which cover an area of 36.66 km², are immediately adjacent to Variscan Mines' existing San Jose and Buenahora tenements
- The new areas extend the Novales Trend to the northeast to approximately 12 km in strike length
- The new licences deliver increased scale to the Novales-Udias Project and provide de-risked exploration opportunity over very prospective areas
- Historical drill results include some significant zinc mineralisation intercepts
- Variscan's future workplan includes drilling with applications already submitted.

Subsequent to quarter's end, further drilling identifies thick zinc mineralisation outside of the San Jose Mine's current mineral resource

- More strong assay results have recently been received from Variscan Mines' current underground infill and extensional drilling campaign at the San Jose Mine
- Significant drilling results include (refer ASX announcement dated 11 July 2024):
 - NDDT033: 14.10m @ 5.31% Zn, 0.44% Pb
 - o NDDT032: 11.00m @ 6.66% Zn, 0.72% Pb
 - NDDT034: 4.65m @ 5.49% Zn, 0.14% Pb
 - NDDT035: 4.00m @ 5.92% Zn, 0.26% Pb
- These results indicate significant mineralization intersected outside the existing Mineral Resource Estimate model delivering growth potential
- Upscaled underground drilling will continue targeting previously untested southwest extensions of San Jose Mine and into the Udias Mine complex
- All new drilling results are to be incorporated into a Mineral Resource Estimate update planned later in CY2024.

Also subsequent to quarter's end, interim funding was completed

- Completion of interim funding initiative, raising \$294,000 through the issue of 49,000,000 new ordinary shares at \$0.006 per share
- The placement was supported by Variscan Mines' largest shareholder, Zinc GroupCo, and also attracted new sophisticated investors
- Directors provided an additional \$100,000 of unsecured working capital loans, convertible into new shares, on the same terms of the Interim Placement, subject to shareholder approval
- The new funds will further progress the Novales-Udias Project.

Variscan Mines Limited (ASX:VAR) ("Variscan" or "the Company") is pleased to announce its Appendix 5B for the quarter ended 30 June 2024 ("Q4 FY24") and an accompanying operational update for this period.

Variscan's Managing Director & CEO, Stewart Dickson said,

"We were thrilled to significantly increase the size of our Novales-Udias project during the June 2024 quarter, with the Company gaining five new licence areas that infill and expand our project tenement area by some 70%. They give us the potential to increase the scale and tonnage in this proven, high grade zinc district. I personally want to thank the regional government for its goodwill over the negotiation period for these additional licences. The sign off on these additional tenements clearly demonstrates the strength of our relationships with both the regional government, and the communities where they are located.

Just after the end of the June 2024 quarter, we issued another round of positive results from ongoing drilling at the San Jose Mine, which showed excellent intercepts and grades outside the existing Mineral Resource Estimate model. We fully anticipate that these results, together with future results flowing from the now upscaled drill program at our Novales-Udias project have us firmly on track to update the Mineral Resource Estimate by end calendar 2024.

In another important post June 2024 quarter development, we netted almost \$0.3 million in interim funding that will allow us to further progress the Novales-Udias Project, including the current exciting drill program. The Board wants to thank existing shareholders for their ongoing support in the raise, and also warmly welcomes new Variscan shareholders joining the register by virtue of this funding initiative."

OPERATIONS REVIEW

Variscan's exploration and development strategy for the Novales-Udias Project continued to be advanced over the June 2024 quarter.

Spain – Novales-Udias Zinc Project

The Novales-Udias Project is located in the Basque-Cantabrian Basin, some 30 km southwest from the regional capital, Santander. The project is centred around the former producing San Jose underground mine with a large surrounding area of exploration opportunities over the 9km Novales Trend, which includes a number of satellite underground and surface workings.

The project, which is highly prospective across multiple fronts and located in close proximity to both major infrastructure requirements and zinc consumers, continued to be the major focus of Variscan's exploration and development activities over the three months to 30 June 2024.

New Licences Awarded, Adding Scale to Novales-Udias Project

Early in Q4 FY24, Variscan announced the award of five new exploration licences within the Novales-Udias region (see ASX announcement dated 8 April 2024). The five new licences, together termed as the 'Caborredondo' licences, (see Figure 1 and Table 1 below) are for a three-year period and can be extended for an additional three years by the Ministry of Industry subject to compliance by filing a report of results of the exploration program.

Formal ratification of the licences will be made following the review of certain supplementary information to be supplied by Variscan, including annual work plans, to the satisfaction of the Government of Cantabria. The award of the licences does not carry a minimum financial spending commitment.

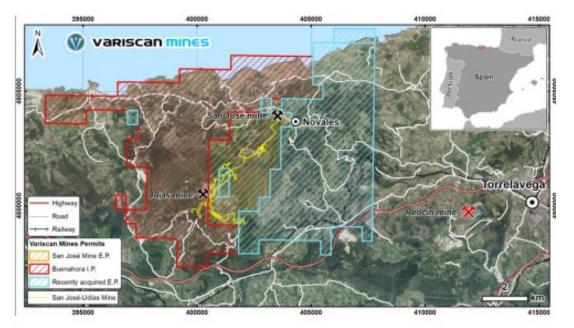


Figure 1. Map of enlarged licence areas including the Caborredondo licences

Licence Area	Size (km²)
Esperanza	34.44
Estela	0.56
Elena	0.28
Candela	1.11
Valeria	0.28
Total	36.66

Table 1. Licence areas awarded comprising the Caborredondo Licences

The large licence area (34.4km²) to the east (auspiciously named 'Esperanza', the English translation of which is 'hope') has extended the Novales-Udias Trend of zinc mineralization to approximately 12 km in length. The Novales-Udias Trend is characterised by the former producing, sizeable San Jose and Udias Mines, as well as numerous historical small-scale mines and workings. The Esperanza licence hosts over a dozen historical small-scale mines and has multiple positive exploration data, whereas the small licence in the centre of the already held San Jose mining licence (named 'Estela') hosts the main shaft of the Udias mine (Pozo Madroño) and some major underground developments of the historical Udias Mine.

Geology and Mineralization

The principal geological feature is a wide synclinal structure that characterizes the western end of the Basque-Cantabrian Basin, named the Santillana syncline, striking NE-SW. The Caborredondo Licences cover a significant part of the Santillana syncline, where multiple zinc ore deposits occur. The former producing world-class Reocín Mine is located on the southeast flank of the syncline, whereas the newly gained ground occupies a symmetrical position on the northwest flank of the syncline, where dolomitic alteration and zinc mineralization are well developed in the same Gargasian (Upper Aptian) carbonate beds as found at the nearby Reocín Mine.

The Reocín deposit is one of the largest known stratabound, carbonate-hosted, zinc-lead deposits in Europe. The total metal endowment of the deposit, including past production and remaining reserves, is c. 87 Mt of ore grading 11 percent Zn and 1 percent Pb. (Velasco, 2003).¹

¹ Velasco, F., Herrero, J.M., Yusta, I., Alonso, J.A., Seebold, I. and Leach, D., (2003) 'Geology and Geochemistry of the Reocin Zinc-Lead Deposit, Basque-Cantabrian Basin, Northern Spain' Econ. Geol. v.98, pp. 1371-1396.

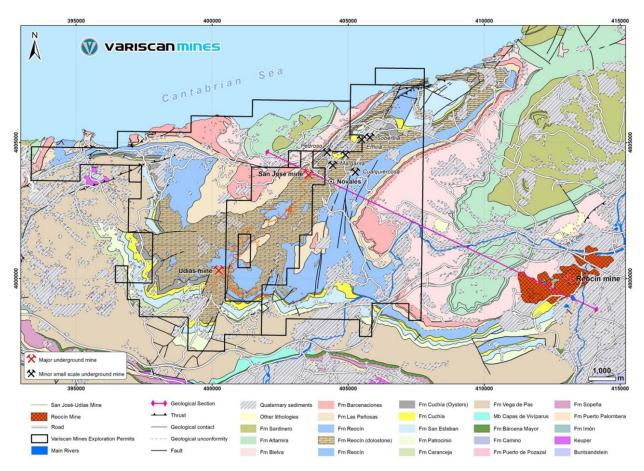


Figure 2. Map of enlarged licence areas and underlying geology

De-risked exploration opportunity to scale-up the Novales-Udias Project

The new licence areas have been explored to a limited extent by Asturiana de Zinc in the 1980s. The data uncovered to date indicates there is an opportunity to grow the scale of the tonnage of the Novales-Udias Project.

Historical drilling

The Variscan exploration team have identified the location of 53 drillholes over the Esperanza licence area. Early work has confirmed historical drill intercepts over the licence areas that include (refer ASX announcement 8 April 2024):

- DDH S-21: 6.0m @ 9.62% Zn
- DDH S-163: 7.3m @ 6.50% Zn
- DDH S-162: 3.2m @ 9.57% Zn
- DDH S-162: 3.3m @ 6.33% Zn
- DDH S-162: 2.0m @ 6.73% Zn
- DDH S-100: 1.0m @ 6.28% Zn

A large amount of regional historical archives, including drillhole data, is currently under review and will be reported as soon as practicable.

It is very clear that the Esperanza licence area hosts the eastern part of the high-zinc-grade Novales Trend, which is open to the north-east, and also that the favourable dolomitic strata on the western limb of the Santillana syncline and dipping east are prime exploration ground for large-scale 'Reocin-type' zinc systems, with all the tell-tale exploration vectoring signs being very encouraging for drilling this area.

Geochemistry

Limited geochemical sampling was conducted by Asturiana de Zinc in the 1980s and shows high grade zinc results extending northeast from the area of the San Jose Mine and highlighting the extensive length and width of the Novales Trend as it outcrops on surface (see Figure 2). The more significant zinc anomalies typically range 4,000 – 9,000 ppm Zn (maximum 33,600 ppm Zn) and 380 – 2280 ppm Pb, making for compelling drill targets.

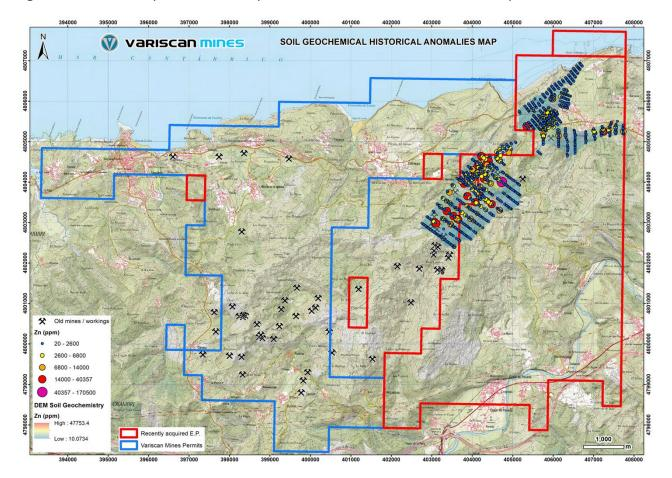


Figure 3. Geochemistry shows continuity from San Jose eastwards into the new Esperanza Licence.

Former mine workings

The new licence areas also host numerous historical near-surface and underground workings for zinc, such as the historical small-scale mines of Margarita, Emilia, Soberbia, Pedroso, Cualquiercosa, and a number of unnamed ones. An area of notable significance is the Estela licence, which hosts the main shaft of the Udias Mine (Pozo Madroño) and some major underground developments in the central part of the historical Udias Mine. The award of this licence infills a previous gap in the San Jose mining licence.

Results from current drilling campaign expands mineralisation beyond existing MRE model

Just after the end of Variscan's Q4 FY24, the Company actioned its stated plans to upscale the duration and meterage of its underground drilling program at the San Jose Mine (see ASX announcement dated 11 July 2024).

This now-extended drilling campaign is focused on expanding known zones of mineralization and discovering new zones with a view to supporting an upgraded Mineral Resource Estimate. The underground drilling program has the following objectives to support the eventual restart of production at the San Jose Mine:

- Drill-test structures within and beyond the defined Mineral Resource Estimate ("MRE") area which have seen limited exploration drilling
- Discover new zones of mineralization to increase overall size of current Mineral Resource Estimate tonnage
- Increase the confidence level of the orebody.

The drilling results reported have targeted Zn-Pb structures identified from geological assessment and the structural targeting study (refer ASX announcement dated 19 February 2024), which has resulted in a significantly improved understanding of the controls on multi-phase Zn-Pb mineralization at the San Jose Mine.

Further, these areas were previously under-explored or under-exploited. The high-grade intercepts reported hit the cross-cutting D2 structure linking Stope 200 and the La Caseta Trend.

This target area lies outside of the existing MRE model.

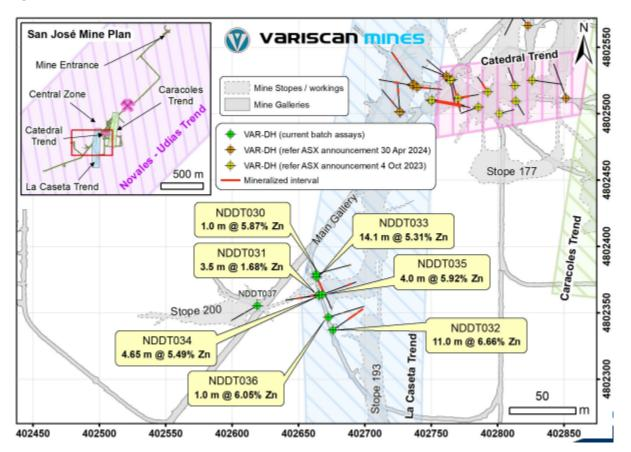


Figure 4. Plan view of new drill-hole data over the Central Zone, San Jose Mine

The newly identified mineralization arising from these positive drill results is outside the existing MRE and shows the potential to increase the mineral resource. The drilling results demonstrate significant potential for resource extensions both above and below the main gallery level.

PROJECT SUMMARIES

Spain – Zinc-rich Novales-Udias Project

The Novales-Udias Project is located in the Basque-Cantabrian Basin, some 30 kilometres southwest from the regional capital, Santander. The project is centred around the former producing San Jose underground mine with a large surrounding area of exploration opportunities for a number of satellite deposits based on underground and surface workings, our substantial database of historic drilling and multiple areas of zinc anomalism identified from recent and historic geochemical surveys. Variscan has defined the NE-SW Novales Trend over 9 kilometres with a parallel mineralised trend over at least 3 kilometres of strike.

Key highlights of the Novales-Udias Project:

- Near term zinc production opportunity
- Large tenement holding of +100 km² (including several granted mining tenements)
- Regional exploration potential for another discovery analogous to Reocin (total past production and remaining resource 62Mt @ 8.7% Zn and 1.0% Pb^{2,3})
- San Jose Mine is within trucking distance of the Glencore zinc smelter in the neighboring region of Asturias
- Classic MVT carbonate hosted Zn-Pb deposits
- Historic production of high-grade zinc; average grade reported as around 7% Zn⁴
- Simple mineralogy of sphalerite galena calamine
- Ore is strata-bound, epigenetic, lenticular and sub-horizontal
- Reported historic production of super high grade 'bolsas' (ore bags) commonly 10-20% Zn and in some instances +30% Zn⁵
- Assay results of targeted grab samples taken from within the underground Novales Mine recorded 31.83% Zn and 62.3% Pb⁶
- Access and infrastructure all in place
- Local community and government support due to historic mining activity.
- Maiden JORC compliant Mineral Resource Estimate of 1.08Mt at 10%Zn established in Q4 2023

² 1 Velasco, F., Herrero, J.M., Yusta, I., Alonso, J.A., Seebold, I. and Leach, D., 2003 - Geology and Geochemistry of the Reocin Zinc-Lead Deposit, BasqueCantabrian Basin, Northern Spain: in Econ. Geol. v.98, pp. 1371-1396.

³ Cautionary Statement: references in this announcement to the publicly quoted resource tonnes and grade of the Project are historical and foreign in nature and not reported in accordance with the JORC Code 2012, or the categories of mineralisation as defined in the JORC Code 2012. A competent person has not completed sufficient work to classify the resource estimate as mineral resources or ore reserves in accordance with the JORC Code 2012. It is uncertain that following evaluation and/or further exploration work that the foreign/historic resource estimates of mineralisation will be able to be reported as mineral resources or ore reserves in accordance with the JORC Code 2012.

⁴ Anecdotal evidence from original Novales miners interviewed during the WAI Due Diligence supported with historical production data from the School of Mines in Torrelavega historical archives

⁵ 4 Anecdotal evidence from original Novales miners interviewed during the WAI Due Diligence supported with historical production data from the School of Mines in Torrelavega historical archives.

⁶ Refer to ASX Announcement of 19 December 2019.

Spain – Guajaraz Zinc-rich Polymetallic Project

The Guajaraz Project is a prospective brown-field zinc-rich polymetallic opportunity with known mineral occurrences. The project is located in the highly mineralised Central Zone of the Iberian Massif, which ranks as one of the most mineralised geological units globally and represents the internal zone of the prolific European Variscan Orogenic belt. Variscan believes Guajaraz represents an excellent, de-risked brownfield polymetallic project. Reflective of this belief in the prospectivity of this Project, the Company filed an application with the authorities in Castilla-La Mancha during the year for a 3-year extension of the current exploration licence over the Guajaraz tenement area. This 3-year extension, covering the period 2023 through 2026 was granted to Variscan Mines' local Spanish subsidiary, Variscan La Mancha in late October 2023.

FINANCIAL & CORPORATE

Interim funding received will finance ongoing San Jose exploration/development activities

Soon after the end of Variscan's Q4 FY24, the Company completed interim funding through the placement of 49,000,000 shares at \$0.006 per share (**"the Placement"**) to sophisticated and professional investors (see ASX announcement dated 22 July 2024).

The Placement raised \$294,000 and included an attaching unlisted option to be issued, subject to shareholder approval, on the basis of 1 option for every 2 shares taken up in the Placement. The unlisted options will be exercisable by payment of \$0.01 each on or before the date two years from the date of issue.

The Placement shares were issued pursuant to the Company's capacity under Listing Rule 7.1 and 7.1A.

Furthermore, Working Capital Loans totalling \$100,000 have been provided by the Company's Chairman, Mr. Tony Wehby and Managing Director, Mr. Stewart Dickson. Key terms of the working capital loans (**"Director Loans"**) were agreed as follows:

- The Director Loans are unsecured
- The Company is not restricted on how the funds are used
- The Director Loans have a maturity date of 31 July 2025
- The Director Loans may be converted into ordinary shares, at the election of the Company and subject to shareholder approval, on the same terms as the Placement
- If the Director Loans are not converted into ordinary shares, they attract interest at the rate of 1% per month.

CASH

Cash at bank at the end of the quarter was \$250,000, with a further \$210,000 received shortly after the end of the quarter. The Group continues to enjoy the support of its key shareholders and the Board is currently in discussions to raise additional capital that it believes will be successful.

SUMMARY OF EXPENDITURE ON EXPLORATION ACTIVITIES

For the quarter, the Group spent \$174,000 on exploration activities, substantively all of which related to the Group's Spanish zinc projects. These exploration activities related to:

- Surface and underground drilling;
- Geological mapping and modelling;
- Technical consulting fees;
- Tenement administration, reporting and management; and
- Directly-attributable corporate overheads and administration costs.

In accordance with ASX Listing Rule 5.3.2, the Company advises that no Mining Development or Production activities were conducted during the quarter.

DEFERRED SETTLEMENT SHARES

In accordance with the acquisition of the Spanish Zinc projects, the Company must issue additional shares upon the satisfaction of certain exploration milestones. These milestones are for the definition, in accordance with JORC 2012, of an Inferred Mineral Resource (or greater) of:

- Milestone 1: 4 million tonnes at 7% Zn
- Milestone 2: 8 million tonnes at 7% Zn
- Upon satisfaction of each of these milestones, the Company must issue 27,500,000 ordinary shares to the vendors of Slipstream Spain Pty Ltd and Slipstream Spain 2 Pty Ltd, and 2,426,471 shares to Hispanibal S.L. as the vendor of the "Hispanibal Option", for a total of 59,852,941 Ordinary Shares if both milestones are met.

There is currently no obligation to issue the milestone shares.

OTHER

During the quarter, the Company made payments to related parties of \$23,000, represented by remuneration paid to Directors.

ENDS

This ASX announcement has been authorised by the Variscan Mines Limited

For further information, please contact:

Variscan Mines Limited (ASX:VAR)

Stewart Dickson Managing Director & CEO E: stewart.dickson@variscan.com.au T: +44 (0) 7799 694195

Media & Investor Enquiries The Capital Network Julia Maguire E: julia@thecapitalnetwork.com.au P: +61 2 7257 7338

About Variscan Mines Limited (ASX:VAR)

Variscan Mines Limited (ASX:VAR) is a growth oriented, natural resources company focused on the acquisition, exploration and development of high-quality strategic mineral projects. The Company has compiled a portfolio of high-impact base-metal interests in Spain, Chile and Australia. Its primary focus is the development of its advanced zinc projects in Spain. The Company's name is derived from the Variscan orogeny, which was a geologic mountain building event caused by Late Paleozoic continental collision between Euramerica (Laurussia) and Gondwana to form the supercontinent of Pangea.

To learn more, please visit: www.variscan.com.au

For more information



Follow us on LinkedIn

Follow us on X (formerly Twitter)

Visit our investor website: <u>www.variscan.com.au</u>

COMPETENT PERSONS STATEMENT

The information in this document that relates to the Exploration Target, exploration results and technical information is based on, and fairly represents information and supporting documentation compiled and reviewed by Dr. Mike Mlynarczyk, Principal of the Redstone Exploration Services, a geological consultancy acting as an external consultant for Variscan Mines. Dr. Mlynarczyk is a Professional Geologist (PGeo) of the Institute of Geologists of Ireland, and European Geologist (EurGeol) of the European Federation of Geologists, as well as Fellow of the Society of Economic Geologists (SEG). With over 10 years of full-time exploration experience in MVT-style zinc-lead systems in several of the world's leading MVT provinces, Dr. Mlynarczyk has sufficient experience which is relevant to the style of mineralisation and type of deposit under consideration and to the activity which he is undertaking to qualify as a Competent Person as defined in the December 2012 edition of the "Australasian Code for Reporting of Exploration Results, Mineral Resources and Ore Reserves" ('JORC Code'). Dr. Mlynarczyk consents to the inclusion in the report of the matters based upon the information in the form and context in which it appears.

Where reference is made to previous releases of exploration results and mineral resource estimates in this announcement, the Company confirms that it is not aware of any new information or data that materially affects the information included in those announcements and all material assumptions and technical parameters underpinning the exploration results and mineral resource estimates included in those announcements continue to apply and have not materially changed.

Reference is made to the following ASX announcements: 28 November 2023; 19 February 2024; 8 April 2024; 11 July 2024; 22 July 2024.

and classification reported above a 2% Zn cut-off						
Deposit	Classification	Tonnes (Kt)	Zn %	Pb %	Zn + Pb %	
Can loss	Indicated	490	10.0	1.7	11.7	
San Jose	Inferred	250	12.3	1.6	14.0	
	Sub-total	740	10.8	1.7	12.5	
San Jose (NE)	Inferred	260	4.7	0.1	4.8	
Udías (NE)	Inferred	90	6.5	0.4	6.8	

Table 2. JORC Mineral Resource Estimate for San Jose Mine and north-eastern Udías by depositand classification reported above a 2% Zn cut-off

Notes:

Total

• Due to effects of rounding, the total may not represent the sum of all components.

490

590

1,080

• Mineral Resource is reported from all blocks, classified as either Indicated or Inferred, where interpolated block grade is ≥2.0% Zn

10.0

8.2

9.0

1.7

0.8

1.2

11.7

8.9

10.2

- Block model is coded where blocks have been depleted by historical underground mining activities.
- A density value of 3 t/m3 is applied to all blocks

Indicated

Inferred

Total

LISTING OF TENEMENTS HELD AT 30 JUNE 2024

Tenement	Tenement No.	Interest	Joint Venture Details
SPAIN – Note 5			
<u>Cantabria</u>			
Buenahora Fraction 1	IP 16.662-01	100%	
Buenahora Fraction 2	IP 16.662-02	100%	
San José	EC 94	100%	
La Torra	EC 512	100%	
Tres Amigos	EC 1565	100%	
Torpeza	EC 2557	100%	
Andrea	EC5220	100%	
Andrea-demasía a	EC5374	100%	
Es	EC8049	100%	
Dudosa	EC8165	100%	
Cargadoiro	EC11589	100%	
Tres amigos-demasía a	EC11594	100%	
Flor del pueblo	EC12942	100%	
Torpeza-demasía a	EC12952	100%	
Torpeza-3ª demasía a	EC13079	100%	
Torpeza-2ª demasía a	EC13080	100%	
Flor del pueblo-demasía a	EC13154	100%	
Dudosa-demasía a	EC13170	100%	
Andrea-3ª demasía a	EC13175	100%	
Andrea-2ª demasía a	EC13176	100%	
Cargadoiro-demasía a	EC13260	100%	
Ampliación a Matilde	EC13641	100%	
Aumentada	EC14238	100%	
Campitos	EC14554	100%	
Campitos-demasía a	EC14640	100%	
Carmenchu	EC14945	100%	
Amelita	EC14949	100%	
Eloísa	EC14947	100%	
Ampliación a Matilde-demasía a	EC14948	100%	
Cargadoiro 2	EC14954	100%	
Amelita-demasía a	EC14979	100%	
Carmenchu-demasía a	EC14980	100%	
Eloísa-demasía a	EC14981	100%	
Carmenchu-2ª demasía a	EC14982	100%	
6º Aumento a porvenir	EC15672	100%	
Ampliación a Matilde-demasía a	EC13641-10	100%	
Campitos-segunda demasía a	EC14554-20	100%	
Cargadoiro 2- demasía a	EC14954-10	100%	
Carmenchu-tercera demasía a	EC14980-30	100%	

Tenement	Tenement No.	Interest	Joint Venture Details
6º Aumento a porvenir-demasía a	EC15672-10	100%	
Torpeza-tercera demasía a	EC2557-30	100%	
Esperanza	IP 16674	100%	
Estela	IP 16672	100%	
Elena	IP 16673	100%	
Candela	IP 16676	100%	
Valeria	IP 16675	100%	
Toledo	IP 4.203		
Guajaraz		100%	
CHILE			
Rosario			
Rosario 6 1-40	0310259624	10.4%	Note 4
Rosario 7 1-60	0310259632	10.4%	Note 4
Rosario 101	03102N2229	10.4%	Note 4
Salvadora	0310231355	10.4%	Note 4
Abandonara	0310248487	10.4%	Note 4
NEW SOUTH WALES			
Willyama	EL 8075	0%	Note 1
Hillston	EL 6363	39.2%	Perilya can earn 80%, Eaglehawk 9.8%
Native Dog	EL 8236	0%	Note 1
Woodlawn South	ELs 7257 and 7469	0%	Royalty interest only
SOUTH AUSTRALIA			
Junction Dam	EL 5682	0%	Marmota acquired 100% ownership. See Note 2
Callabonna	EL 5360	49%	Red Metal 51%, can earn 70%
FRANCE			
St Pierre	PER	100%	
Beaulieu	PER	100%	

- EL = Exploration License
- PER = Permis Exclusif de Recherche (France)
- IP = Investigation Permit (Spain)
- EC = Exploration Concession (Spain)

- Note 1: Under an agreement with Silver City Minerals Limited, Broken Hill Operations and Eaglehawk Geological Consulting Pty Ltd Variscan has converted its interest in parts of these tenements to a NSR (Net Smelter Return).
- Note 2: Marmota has earned 100% of the uranium rights only in EL 5682. Variscan has a 0.5% net profits royalty on production from a uranium mine.
- Note 3: The remaining exploration licenses owned by Variscan Mines SAS (excluding the Couflens PER) have been conditionally acquired by a new wholly owned subsidiary, Variscan Mines Europe Limited. Pursuant to the approval for the Subsidiary Sale, the Ministry of Economy and Finance has imposed, without prior consultation, the compulsory relinquishment of the remaining licenses. The Company has approved the relinquishment request and has yet to receive a response. The timetable for the completion of the relinquishment process is unknown.
- Note 4: On 1 July 2019 the Company announced it had successfully renegotiated the terms of the existing Option Agreement to provide the Company with a participating interest of 10.4%. The Company can earn up to 90% of the project through payment of amounts totaling approximately US\$2.25 million.

Appendix 5B

Mining exploration entity or oil and gas exploration entity quarterly cash flow report

Name of entity	
Variscan Mines Limited	
ABN	Quarter ended ("current quarter")
16 003 254 395	30 June 2024

Con	solidated statement of cash flows	Current quarter \$A'000	Year to date (12 months) \$A'000
1.	Cash flows from operating activities		
1.1	Receipts from customers	-	-
1.2	Payments for		
	(a) exploration & evaluation	-	(14)
	(b) development	-	-
	(c) production	-	-
	(d) staff costs	(38)	(150)
	(e) administration and corporate costs	(100)	(419)
1.3	Dividends received (see note 3)	-	-
1.4	Interest received	-	9
1.5	Interest and other costs of finance paid	-	-
1.6	Income taxes paid	-	-
1.7	Government grants and tax incentives	-	-
1.8	Other (provide details if material)	-	-
	 Net VAT refunded – Spanish Operations 	-	270
1.9	Net cash from / (used in) operating activities	(138)	(304)

2.	Cash flows from investing activities		
2.1	Payments to acquire or for:		
	(a) entities	-	-
	(b) tenements	-	-
	(c) property, plant and equipment	(1)	(1)
	(d) exploration & evaluation	(174)	(1,169)
	(e) investments	-	-
	(f) other non-current assets	-	

ASX Listing Rules Appendix 5B (17/07/20) + See chapter 19 of the ASX Listing Rules for defined terms.

Con	solidated statement of cash flows	Current quarter \$A'000	Year to date (12 months) \$A'000
2.2	Proceeds from the disposal of:		
	(a) entities	-	-
	(b) tenements	-	-
	(c) property, plant and equipment	-	-
	(d) investments	-	-
	(e) other non-current assets	-	-
2.3	Cash flows from loans to other entities	-	-
2.4	Dividends received (see note 3)	-	-
2.5	Other (provide details if material)	-	-
2.6	Net cash from / (used in) investing activities	(175)	(1,170)

3.	Cash flows from financing activities		
3.1	Proceeds from issues of equity securities (excluding convertible debt securities)	-	595
3.2	Proceeds from issue of convertible debt securities	-	-
3.3	Proceeds from exercise of options	-	-
3.4	Transaction costs related to issues of equity securities or convertible debt securities	-	(72)
3.5	Proceeds from borrowings	-	-
3.6	Repayment of borrowings	-	-
3.7	Transaction costs related to loans and borrowings	-	-
3.8	Dividends paid	-	-
3.9	Other (provide details if material)		
	 Share issue funds received in advance 	84	184
	 Receipts of Director Working Capital loans 	100	100
3.10	Net cash from / (used in) financing activities	184	707

4.	Net increase / (decrease) in cash and cash equivalents for the period		
4.1	Cash and cash equivalents at beginning of period	375	1,018
4.2	Net cash from / (used in) operating activities (item 1.9 above)	(138)	(304)

Con	solidated statement of cash flows	Current quarter \$A'000	Year to date (12 months) \$A'000
4.3	Net cash from / (used in) investing activities (item 2.6 above)	(175)	(1,170)
4.4	Net cash from / (used in) financing activities (item 3.10 above)	184	707
4.5	Effect of movement in exchange rates on cash held	4	(1)
4.6	Cash and cash equivalents at end of period	250	250

5.	Reconciliation of cash and cash equivalents at the end of the quarter (as shown in the consolidated statement of cash flows) to the related items in the accounts	Current quarter \$A'000	Previous quarter \$A'000
5.1	Bank balances	250	375
5.2	Call deposits	-	-
5.3	Bank overdrafts	-	-
5.4	Other (provide details)	-	-
5.5	Cash and cash equivalents at end of quarter (should equal item 4.6 above)	250	375

6.	Payments to related parties of the entity and their associates	Current quarter \$A'000
6.1	Aggregate amount of payments to related parties and their associates included in item 1	23
6.2	Aggregate amount of payments to related parties and their associates included in item 2	-
	if any amounts are shown in items 6.1 or 6.2, your quarterly activity report must incluc nation for, such payments.	le a description of, and an

Financing facilities Note: the term "facility' includes all forms of financing arrangements available to the entity. Add notes as necessary for an understanding of the sources of finance available to the entity.	Total facility amount at quarter end \$A'000	Amount drawn at quarter end \$A'000
Loan facilities	-	-
Credit standby arrangements	-	-
Other (please specify)	-	-
Total financing facilities	-	-
Unused financing facilities available at quarter end		-
Include in the box below a description of each facility above, including the lender, interest rate, maturity date and whether it is secured or unsecured. If any additional financing facilities have been entered into or are proposed to be entered into after quarter end, include a note providing details of those facilities as well.		
	Note: the term "facility' includes all forms of financing arrangements available to the entity. Add notes as necessary for an understanding of the sources of finance available to the entity. Loan facilities Credit standby arrangements Other (please specify) Total financing facilities Unused financing facilities Unused financing facilities available at que Include in the box below a description of eac rate, maturity date and whether it is secured facilities have been entered into or are proport	Note: the term "facility' includes all forms of financing arrangements available to the entity. amount at quarter end \$A'000 Add notes as necessary for an understanding of the sources of finance available to the entity. end \$A'000 Loan facilities - Credit standby arrangements - Other (please specify) - Total financing facilities - Unused financing facilities available at quarter end - Include in the box below a description of each facility above, including rate, maturity date and whether it is secured or unsecured. If any add facilities have been entered into or are proposed to be entered into af

8.	Estimated cash available for future operating activities	\$A'000		
8.1	Net cash from / (used in) operating activities (item 1.9)	(138)		
8.2	(Payments for exploration & evaluation classified as investing activities) (item 2.1(d))	(174)		
8.3	Total relevant outgoings (item 8.1 + item 8.2)	(312)		
8.4	Cash and cash equivalents at quarter end (item 4.6)	250		
8.5	Unused finance facilities available at quarter end (item 7.5)	-		
8.6	Total available funding (item 8.4 + item 8.5)	250		
8.7	Estimated quarters of funding available (item 8.6 divided by item 8.3)	0.80		
	Note: if the entity has reported positive relevant outgoings (ie a net cash inflow) in item 8.3, answer item 8.7 as "N/A". Otherwise, a figure for the estimated quarters of funding available must be included in item 8.7.			
8.8	If item 8.7 is less than 2 quarters, please provide answers to the following questions:			
	8.8.1 Does the entity expect that it will continue to have the current level of net operating cash flows for the time being and, if not, why not?			
	Answer: The Company is planning on remaining active, however future exploration activity is discretionary and exploration programs will be dependent on available cash.			
	8.8.2 Has the entity taken any steps, or does it propose to take any steps, to raise further cash to fund its operations and, if so, what are those steps and how likely does it believe that they will be successful?			
	Answer: The Group continues to enjoy the support of its key shareholders and the Board is currently in discussions to raise additional capital that it believes will be successful.			

8.8.3 Does the entity expect to be able to continue its operations and to meet its business objectives and, if so, on what basis?

Answer: Yes, the entity expects that it will be able to continue is operations and meet its business objectives based on the entity's responses in item 8.8.2 above.

Note: where item 8.7 is less than 2 quarters, all of questions 8.8.1, 8.8.2 and 8.8.3 above must be answered.

Compliance statement

- 1 This statement has been prepared in accordance with accounting standards and policies which comply with Listing Rule 19.11A.
- 2 This statement gives a true and fair view of the matters disclosed.

Notes

- This quarterly cash flow report and the accompanying activity report provide a basis for informing the market about the entity's activities for the past quarter, how they have been financed and the effect this has had on its cash position. An entity that wishes to disclose additional information over and above the minimum required under the Listing Rules is encouraged to do so.
- 2. If this quarterly cash flow report has been prepared in accordance with Australian Accounting Standards, the definitions in, and provisions of, AASB 6: Exploration for and Evaluation of Mineral Resources and AASB 107: Statement of Cash Flows apply to this report. If this quarterly cash flow report has been prepared in accordance with other accounting standards agreed by ASX pursuant to Listing Rule 19.11A, the corresponding equivalent standards apply to this report.
- 3. Dividends received may be classified either as cash flows from operating activities or cash flows from investing activities, depending on the accounting policy of the entity.
- 4. If this report has been authorised for release to the market by your board of directors, you can insert here: "By the board". If it has been authorised for release to the market by a committee of your board of directors, you can insert here: "By the [name of board committee – eg Audit and Risk Committee]". If it has been authorised for release to the market by a disclosure committee, you can insert here: "By the Disclosure Committee".
- 5. If this report has been authorised for release to the market by your board of directors and you wish to hold yourself out as complying with recommendation 4.2 of the ASX Corporate Governance Council's *Corporate Governance Principles and Recommendations*, the board should have received a declaration from its CEO and CFO that, in their opinion, the financial records of the entity have been properly maintained, that this report complies with the appropriate accounting standards and gives a true and fair view of the cash flows of the entity, and that their opinion has been formed on the basis of a sound system of risk management and internal control which is operating effectively.